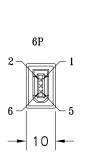
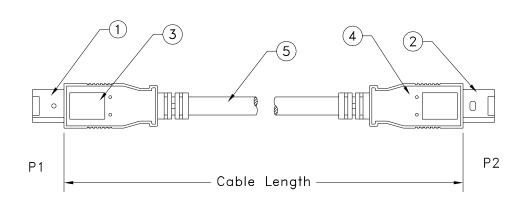
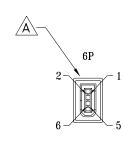
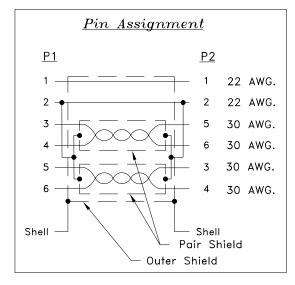
| REVISION | | | | | | | | |
|----------|-------------|----------|----------|--|--|--|--|--|
| LTR | DESCRIPTION | DATE | APPROVED | | | | | |
| Α | NEW RELEASE | 03/10/99 | H.T. | | | | | |









FERRULE: 2.54um MIN TIN-LEAD

SHELLS: 5.08um MIN TIN-LEAD OVER 2.54um MIN COPPER CONTACTS: 0.76u MIN GOLD (0.076um GOLD OVER 0.76um

MIN PALLADIUM)

| 5. | 5. UL20276, (2)22 AWG. Power Lead + (2)30 AWG. Shielded Twisted | | | | |
|-------------|---|---|------|--|--|
| | Pair Signale, Overall Shielded, Black Outer PVC jacket | | | | |
| 4. | Beige Molded PVC Hood | 1 | PCS. | | |
| 3. | Beige Molded PVC Hood | 1 | PCS. | | |
| 2. | IEEE—1394 6 Pin Male W/Gold Plating Contacts | 1 | PCS. | | |
| 1. | IEEE—1394 6 Pin Male W/Gold Plating Contacts | 1 | PCS. | | |
| ITEM N□. | | | UNIT | | |
| | CABLE ASSEMBLY PARTS LIST | | | | |

| | UNLESS OTHERWISE SPECIFIED: 1. DIMENSION ARE IN INCHS | CUSTOMER | Cable Designed for All Lengths Up to 15 Feet. Has Standard Black Mold. | | | | | |
|---|---|---------------------------|---|-------|---------------|----------|-------------|------|
| | DECIMALES X.XX ±0.25 | R.F.Q. NO. | Longer Lengths Require Heavier Power. | | | | | |
| | 3. DO NOT SCALE DRAWING 4. REMOVE ALL BURRS AND | DRAWN DATE | | | | | | |
| - | BREAK SHARP EDGES. | Howie Tseng 03/10/99 | TITLE | | - 1701 | | | |
| | PROPRIETARY DOCUMENT | CHECKED | 1 | | E-1394 (| | , | |
| | THIS DRAWING AND/OR INFORMATION OR SUBJECT MATTER CONTAINED HEREIN, | Jay F Kullmann 01/15/2001 | (| (6 PO | S, Plug/F | Plug, 1 | 394-199 | 5) |
| | SHALL NOT BE USED, COPIED OR DISSEMINATED IN ANY MANNER, OR FOR | CUSTOMER APPROVAL | SIZE | | | PART NO. | | REV. |
| | ANY PURPOSE, OTHER THAN AS EXPRESSLY STATED BY | | | | | | | Α |
| | PCCABLES.COM INC. | | SCALE: | NDNE | RELEASE DATE: | 03/10/99 | SHEET: 1 OF | 1 |